Paul's Letter to the Philippians



Joy in the Midst of Trial


Studying the Book of Philippian

Study	Assignment	Date
Week 1	Survey	
Week 2	Philippians 1:1-18	
Week 3	Philippians1:19-30	
Week 4	Philippians 2:1-11	
Week 5	Philippians 2:12-30	
Week 6	Philippians 3:1-11	
Week 7	Philippians 3:12-21	
Week 8	Philippians 4:1-23	
Week 9	Summary	

Surveying the Book of Philippia

wìäÜÇQMOêìÖŒñé é ÇİÖŒÈÌÜÇÑŒá ïâÜÜÜÜÑäêèîNOâäî@äç@äóÜÖEñQE êóÜÇÇÇÖÜÇ@áŒÜÜQÇEÒ@áŒÜÜŒEêåN

Philippians 1:1-18	
Philippians 1:19-30	
Philippians 2:1-11	
Philippians 2:12-30	
Philippians 3:1-11	
Philippians 3:12-21	
Philippians 4:1-9	
Philippians 4:10-23	



Hovy to do a Book Survey


- 1. Read the book as many times as you can.
 - A. Read it in different versions.
 - B. Do this in at least 3 different settings.
 - C. Go through the same book in Quiet Time.
- 2. List the major themes and highlights of the book.
 - A. Look for key words and phrases.
- 3. Make a loose tentative outline.
 - A. Look for major divisions in the book- also transitions on words.
 - B. Choose a title that is unique to the book.
- 4. Summarize the historical background of the book:
 - A. Sources to use:
 - Bible Handbook
 - •Study Bible
 - •Bible Dictionary
 - •Commentaries
 - •Concordance
 - B.Information to include:
 - •To whom was it written
 - •By whom was it written (Do life investigation.)
 - •When was it written
 - •Why was it written
- 5. Make a chart to summarize what you have discovered in your survey. Make it on one sheet of paper. Use the chart on the following page or design your own. The value of such a chart is that it enables you to picture visually the contents and divisions of a book.
- 6. Read the book again.
- 7. Make an application. Consult the application page in this handout for help on making applications.

OPTIONAL

- 8. Write a paragraph answering this question: "What is the importance of this book to Christian knowledge, life and service?"
- 9. Look up key people in the book in a concordance and/or Bible dictionary.
- 10. Look up key cities. (Use a Bible atlas or a Bible dictionary.)

Book Survey

	Book Title:	Author of Book:		Time of Book:
Survey	People in Book:			Places in Book:
	Theme of Book:			Significance of Book:
Titles				
Chapters				
Key Verses				
Associations				
	Beginning of Book:		Ending of Book:	
Themes				



How to do Chapter Analysis

You can use the charts on the following pages or your own paper to record your insights on the chapter analysis.

1. Read the chapter 3-6 times. (Use different translations if possible.)

2. Pick a **Title** (Pai)
| Outline | Knowing Christ | Claiming to Know Christ |
|---------|----------------|-------------------------|
| Verses | 1 - 4 | 6 - 10 |

5. Record **Observations** a care a care a few a care what is the setting? What ideas are expressed? What resulted? Where does this take place? What is the setting? When did it take place? What was the historical period? Why? What is the purpose? What is the stated reason? How are things accomplished? How well? How quickly? By what method? Are there any key words in the passage?

6. Record Interpretative Questions/Answers @ âÇî@Û @Û@ÛîÛ@ÛÇe_@@ ìaïÛ@ñï@ñÜïæèî Œfêñï@âÇî you don't understand in the passage. What do you think this passage meant to the original audience that received it?In light of its meaning to its original audience what does it mean to you? Are there any words

you need to better understand? What is the single primary meaning of this passage?

7. Record Correlation (cross references) No êê à Ge Ge î
8. Record **Possible Applications** No William W

actions. What specifically could you do to change in this area?

9. As you studying the passage pray that God will speak to you about what He wants you to do with what you are learning from His Word. Write out an **ApplicationNa** Çâ Ü@ñì Ü@êñ @ Nţñ ÖÜ@â Ü Ü@ţÜ Üeiî N Principle N â Çî @ @ Ü@ñï â @á@ ê Öî @ ê ì Ö

Problem Me @ âÇî@Çôî@ÇôÜ@êêï@ôÜÖ@NêîÖêà@@êÖî@êîÖ

PlanMw â (Î @ ax @ @ @ @ o Ü @ N E i Ö E à @ @ ê Ö î @ ê i Ö

ProofMo âÇî ÇÎSĂÜLÊ ÑÜMÊ MA ÜİÜMÊÇÎ QÜÂÇĞ ÜÇE EÇAÜÜMÊ MÊ MÎTΠWÊ ÂÊ MÊ AÇÇÜÜE MÊ ÜÇÎNÊ ÎN ETÇÊÇÜMÊ MÊ MÎ _

(
pter

ey Verse (write out):			
Dbservation	Interpretative Questions/Answers	Correlation (cross references)	Possible Applications
l			
. Principle- What is the truth of God's Word?		3. Plan- What will I do to live according to God's truth?	
2. Problem - In what ways have I not lived according to God's trut	h?	4. Proof- What evidence is there that I have applied th	is truth? Who will keep me accountable to this?
	bservation Principle- What is the truth of God's Word?	bservation Interpretative Questions/Answers	bservation Interpretative Questions/Answers Correlation (cross references)

(
pter

ey Verse (write out):			
Dbservation	Interpretative Questions/Answers	Correlation (cross references)	Possible Applications
l			
. Principle- What is the truth of God's Word?		3. Plan- What will I do to live according to God's truth?	
2. Problem - In what ways have I not lived according to God's trut	h?	4. Proof- What evidence is there that I have applied th	is truth? Who will keep me accountable to this?
	bservation Principle- What is the truth of God's Word?	bservation Interpretative Questions/Answers	bservation Interpretative Questions/Answers Correlation (cross references)

Sis	
)
	•

.

Chanter	Chapter:	Chapter Title:		
Chapter Analysis	Key Verse (write out):	- 1		
Outline				
Verses				
Passage Analysis	Observation	Interpretative Questions/Answers	Correlation (cross references)	Possible Applications
,				
Application				
	1. Principle- What is the truth of God's Word?		3. Plan- What will I do to live according to God's truth?	
	2. Problem- In what ways have I not lived according to God's tru	uth?	4. Proof- What evidence is there that I have applied the	nis truth? Who will keep me accountable to this?

1. Principle- What is the truth of God's Word?	3. Plan- What will I do to live according to God's truth?
2. Problem- In what ways have I not lived according to God's truth?	4. Proof- What evidence is there that I have applied this truth? Who will keep me accountable to this?

Sis	
$(\bigcup$	
7	
1 1	

Chanter	Chapter:	Chapter Title:			
Chapter Analysis	Key Verse (write out):				
Outline					
Verses					
Passage Analysis	Observation	Interpretative Questions/Answers	Correlation (cross references)	Possible Applications	
-					
Application	pplication				
	1. Principle- What is the truth of God's Word?		3. Plan- What will I do to live according to God's truth?		
	2. Problem- In what ways have I not lived according to God's truth?		4. Proof- What evidence is there that I have applied this truth? Who will keep me accountable to this?		

(
pter
Q
1 /

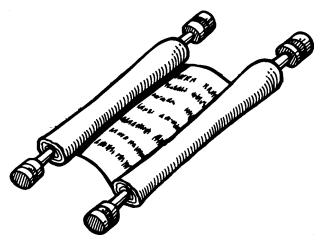
Chapter:	Chapter Title:			
Key Verse (write out):				
Observation	Interpretative Questions/Answers	Correlation (cross references)	Possible Applications	
Application				
1. Principle- What is the truth of God's Word?		3. Plan- What will I do to live according to God's truth?		
2. Problem- In what ways have I not lived according to God's truth?		4. Proof- What evidence is there that I have applied this truth? Who will keep me accountable to this?		
	Key Verse (write out): Observation Observation 1. Principle- What is the truth of God's Word?	Key Verse (write out): Observation Interpretative Questions/Answers	Ney Verse (write out):	

(
pter
Q
1 /

Chapter:	Chapter Title:			
Key Verse (write out):				
Observation	Interpretative Questions/Answers	Correlation (cross references)	Possible Applications	
Application				
1. Principle- What is the truth of God's Word?		3. Plan- What will I do to live according to God's truth?		
2. Problem- In what ways have I not lived according to God's truth?		4. Proof- What evidence is there that I have applied this truth? Who will keep me accountable to this?		
	Key Verse (write out): Observation Observation 1. Principle- What is the truth of God's Word?	Key Verse (write out): Observation Interpretative Questions/Answers	Ney Verse (write out):	

\bigcirc

Chanter	Chapter:	Chapter Title:			
Chapter Analysis	Key Verse (write out):				
Outline					
Verses					
Passage Analysis	Observation	Interpretative Questions/Answers	Correlation (cross references)	Possible Applications	
,					
Application					
	1. Principle- What is the truth of God's Word?		3. Plan- What will I do to live according to God's truth?		
	2. Problem- In what ways have I not lived according to God's tri	uth?	4. Proof- What evidence is there that I have applied the	nis truth? Who will keep me accountable to this?	



How to do a Book Summary

You can use the chart on the following page or your own paper to record your insights on the book summary.

- 1. Review your Book Survey.
- 2. Reread the book one to three times.
- 3. List chapter titles and key verse for book. Revise if necessary.
- 4. Write out what you believe to be the theme of the book and its significance for today.
- 5. Outline or summarize the book using your chapter outline as a guide. Do not necessarily limit yourself to chapter divisions.
 - A good outline has 2-4 main divisions.
- 6. List your applications.
- 7. Reread the book, comparing your chapter titles and your outline.
- 8. Consider your book title. Have you chosen one that uniquely describes the book you have studied?
- 9. List major lessons and challenges from the book.

OPTIONAL

- 10. Memorize book title, chapter titles, and key verse(s).
- 11. Mark sections that would be especially helpful in teaching or helping someone else. You can make a diagram, an outline, or an illustration to help communicate the truth of these key passages.
- 12. Collect all your studies, summary and survey in a notebook or file for future reference.

Book Summary

	Book Title:	Author of Book:	Key Verse:
Summary	Theme of Book:		Significance of Book:
Titles			
IITIES			
Chapters			
Key Verses			
Book Outline and/or Summary			
Summary			
Applications			
Major Lessons and Challenges			
Key Sections for Teaching			