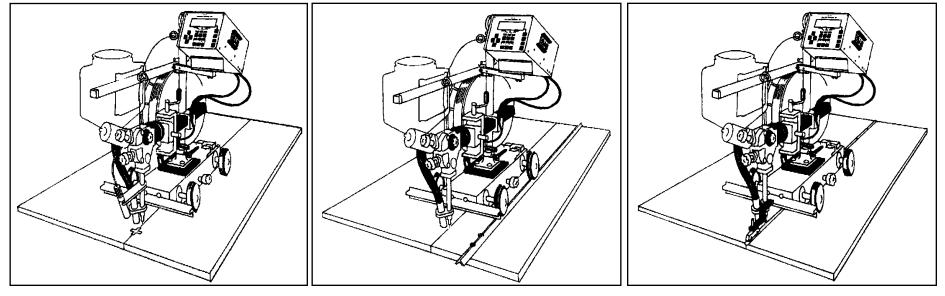
ESAB Submerged Arc Welding tractors But welds, different types of guiding





Guided by Pilot lamp

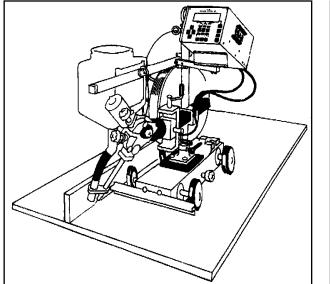
Guided by rail (attached with magnets)

Guided by wheel bogie



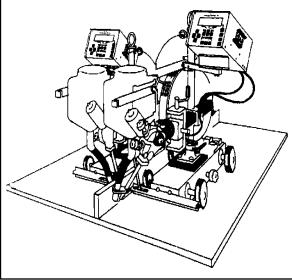
ESAB Submerged Arc Welding tractors Fillet welds, different types of guiding



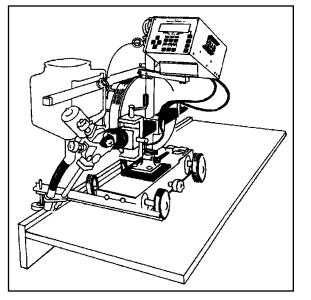


Guided by support-rollers for fillet welds

Simultaneous welding with 2 tractors



Guided by support-rollers for fillet welds

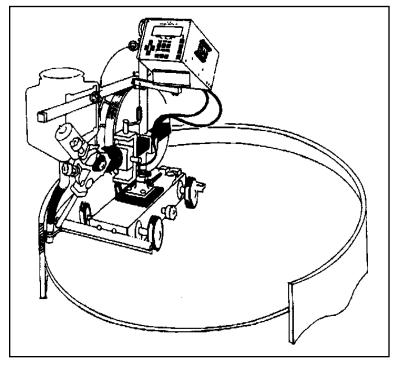


Guided by Idling-rollers for fillet welds

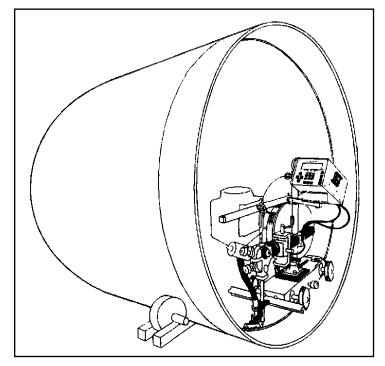


ESAB Submerged Arc Welding tractors Special objects...





ESAB A2 Multitrac Radius from 1500mm



Inside from 1150 mm Manhole from 400 mm

